



A compact and versatile high performance Line Array featuring various innovative acoustical and mechanical solutions. This 2 x 8" / 1.4" system is driven two-way active. The Galeo C is a visually unobtrusive sound reinforcement system equally suited to high end permanent installations and demanding tour applications.

A choice of horizontal coverage angles of 70° or 100° is provided by the interchangeable AMR horn elements. The maximum splay angle of 14° allows a high degree of curvature in the line array with a small number of cabinets. The innovative integrated flying hardware allows the curving angle to be set after the system has been lifted up, thereby simplifying the set-up process.

#### PRODUCT SPECIFICATIONS

Speaker Components	2 x 8" Nd (2,5" VC) / 1,4" Nd (3" VC)	
Description	Two-Way Line Array Unit	
Power AES / Peak	LF: 600 W / 1800 W HF: 110 W / 330 W	
Impedance nominal	LF: 16 Ω / HF: 16 Ω	
SPL 1 W / Peak @ 1m	LF: 98 dB / 131 dB HF: 111 dB / 136 dB	
Usable Range	80 Hz - 20 kHz (- 6 dB)	
Tuning Frequency excursion minimum	85 Hz	
X-Overpoint acoustical	Depends on preset	
Coverage horizontal x vertical	100° x 14° (100°-version) 70° x 14° (70°-version)	
Max. Splay Angle	14°	
Connectors	2 x Speakon NL4 in/out Coding: 1 +/- HF, 2 +/- LF	
Handles	4 x	
Rigging / Fittings	6 x M10 Integrated flying hardware	
Weight	22 kg	
Size height x width x depth	24,0 x 58,0 x 46,0 cm	
Order No.	<b>00410/100</b> (100°- Version) <b>00410/70</b> (70° - Version)	



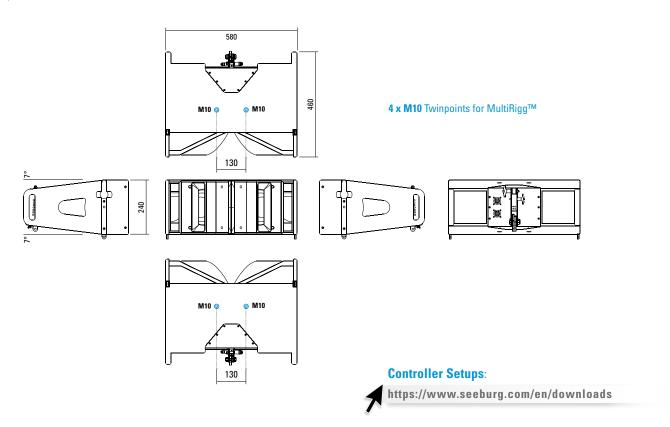


100° Version

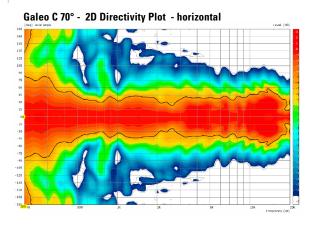


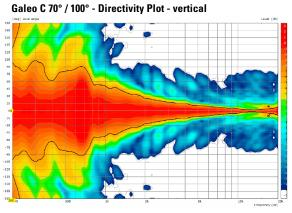
MultiRigg™ Hardware.

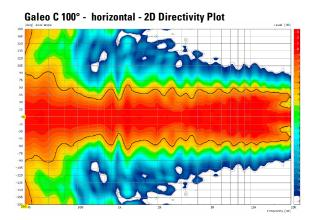


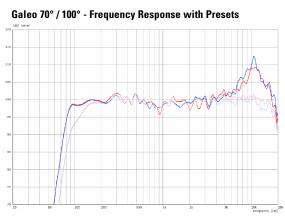


#### **MEASUREMENTS**










#### **AMR®** PRINCIPLE

The AMR horn panels contain integrated channels which allow the sound waves generated by the low-mid speakers mounted behind the horn to pass through. For sound waves in the frequency range generated by the 1.4" HF driver, these channels behave as if they were sealed, due to the air mass inside the channels acting as a reflector (AMR = Air Mass Reflection).

The low-mid speakers are coupled to an acoustical band pass filter with a center frequency close to the crossover frequency between the Mid and HF drivers. This construction provides smooth horizontal dispersion over a wide frequency range. Another asset is the extreme compactness of this design.

#### **Vertical Characteristic / Cylindrical wave front**

The acoustic coupling between multiple Galeo C units produces a cylindrical wave front. The bundling of the acoustical energy means, that the system has a longer throw. The vertical coverage angle is determined by the number of Galeo C units, and their angle relative to one another. The longer the array, the longer the throw.



#### **AMR® REFLECTORS**



# By exchanging the AMR Reflectors, the horizontal dispersion can be changed from 70° to 100° and back according to demand.

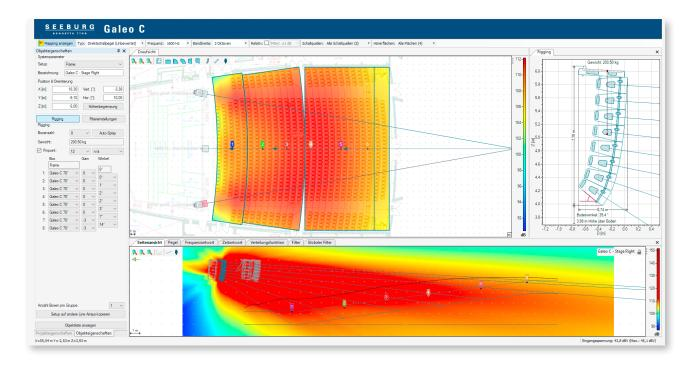
The more tightly bundled 70°- versions of the Galeo C system was developed especially for narrower audience areas. Thanks to the patented Air Mass Reflection principle, it is characterised by extremely precise and even directivity.

#### The simulation program.

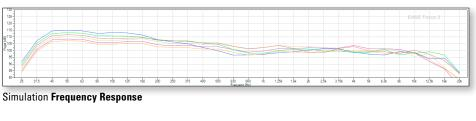
The EASE-FOCUS 3 software is available for use in the calculation of splay angles and expected coverage characteristics. The program has been especially adapted for the Galeo system. The completed simulation can be exported in printable form as a pdf file to assist the technician in the installation of the system.

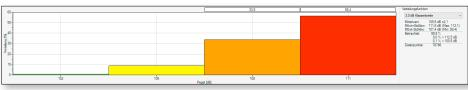
#### **Software EASE-FOCUS 3:**

https://www.seeburg.com/en/downloads










Simulation Distribution

#### **FLYING SYSTEM**







Auto-locking flying fixtures.



Integrated and recessed flying hardware.





Opaque front grille.

### **GROUND STACKED SOLUTIONS**



Flying Frame 3 x Galeo C / 2 x Galeo C Sub



**MultiRigg™** 2 x Galeo C / Galeo C Sub



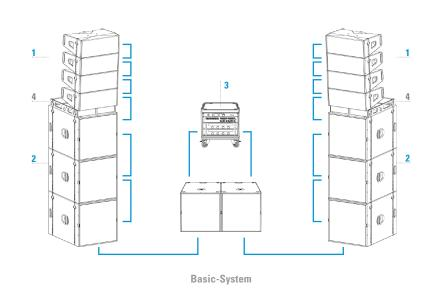
**Stacking Board** 3 x Galeo C / 2 x Galeo C Sub











#### Basic-System

	Components	Order No.
1	8 x Galeo C	00410/100
2	8 x Galeo C Sub	00415
3	19" x 7 Rack	10010
	HDLM 8	01402
	Connection Panel CP 4.8	01410

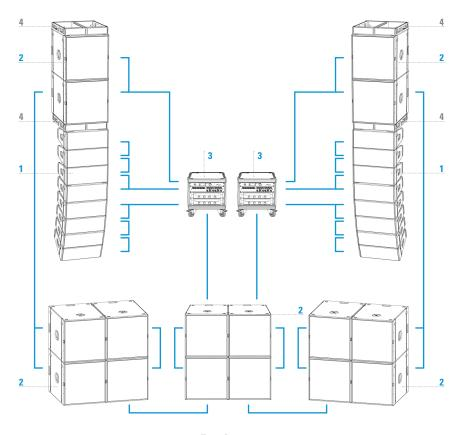
## 2 x 4-Channel Amping (4 x in / 8 x out)

4	2 x Flying Frame	01310
	Accessories	Order No.

#### **Tour-System**

	Components	Order No.
1	16 x Galeo C	00410/70
2	16 x Galeo C Sub	00415
3	2 x 19" x 7 Rack	10010
	HDLM 8	01402
	Connection Panel CP 4.8	01410
	2 x 4-Channel Amping (4 x in / 8 x out)	
	Accessories	Order No.

01310



**Tour-System** 

4 4 x Flying Frame

#### **Flying Frame**

for Galeo C / Galeo C Sub, incl. accessories (3 pcs. 8 x 25 mm ball lock pins, load adapter and 100 mm distance bar) - also for ground stack Order No. 01326





fits: Galeo C Sub, up to 6 x groundstacked Galeo C units, incl. accessories (3 x ball lock pins 8 x 25, 1 x screw M20 x 80, 1 x screw M20 x 35), 3,2 kg

Order No. 01396/C

#### MultiRigg™



swiveling fastening solution for horizontal and vertical alignment, for flown / ground stacked / mounted applications, incl. accessories (2 x knurled screws M10 x 20 mm, 1 x handle screw M8 x 55 mm), max. load 50 kg

Order No. 01360

#### MultiRigg™ light



version for fixed installations, for horizontal and vertical alignment, tiltable vertical angle, incl. accessories (2 x M10 x 20 socket head screws), max. load 50 kg

Order No. 01362

#### MultiTilt™



Tilt adapter with adjustable tilt from  $0^{\circ}$  to 37,5° (2,5° steps), integr. pole mount adapter with clamping device, 2 x knurled screws (M10 x 20 mm), max. load 50 kg

Order No. 01370

#### Pull Adapter - Bottom



for Galeo C top unit Order No. 01329/B

#### Pull Adapter - Top



for Galeo C flying frame Order No. 01329/T

#### **Load Adapter**



for Galeo C / Galeo C Sub flying frame

Order No. 01327

#### Clamp Adapter



for Galeo C / Galeo C Sub flying frame

Order No. 01328

#### **Ball Lock Pins**



for Galeo C / Galeo C Sub flying frame

Order No. 01380/6x25 (6 x 25 mm) Order No. 01380/8x25 (8 x 25 mm)

#### **Knurled Screw**



M10 x 20 mm

Order No. 73750

Order No. 73750/w (RAL 9010)

#### **Patch Cable**



for Galeo C Order No. 08448



Stacking Board



Load Adapter

#### **ACCESSORIES Galeo C**



#### **AMR Reflectors 100°**

for Galeo C, consisting of 2 pcs. AMR reflectors 100°, incl. fittings

Order No. 08139/100



#### **AMR Reflectors 70°**

for Galeo C, consisting of 2 pcs. AMR reflectors 70°, incl. fittings

Order No. 08139/70



#### Cover

for 2 x 4 Galeo C top units, with zippers for one-man handling, 4 x holes for fixing flying frame

Order No. 01234/2x4



#### **Rain Cover**

for 4 x Galeo C top units

Order No. 01238/C/outdoor



for Galeo C-Dolly, fits for 2 pcs. flying frames and accessories Order No. 01262/UB



#### Dolly

for Galeo C, up to 12 stacked units, stackable

Size (W x D): 100 x 60 cm

Order No. 01262



#### Flight Case

for 4 pcs. Galeo C units, heavy duty, 10 x recessed sprung handles, 4 x scanner windows, 4 x 100 mm blue wheels with brake, interior lined with felt

Size (H x W x D): 79 x 104 x 56 cm

Order No. 16002/C



#### **Flight Case**

for 2 pcs. Galeo C flying frames, central shelf for accessories (16 cm), 6 x recessed sprung handles, 4 x 100 mm blue wheels, 2 pcs. with brake, interior lined with felt Size (H x W x D): 77 x 75 x 48 cm

Order No. 16003/C









